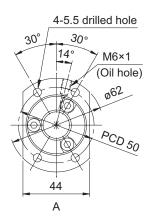
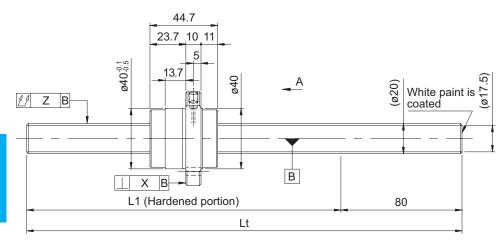
• Ball screw specifications

• Ball Sciew Specifications					
Shaft diameter (mm) - Lead (mm)	20 - 40				
Number of circuits /	0.67 turns 3 circuits /				
Thread direction	Right-hand				
Ball diameter (mm)	3.175				
Root diameter (mm)	17.5				
Series	GW	GY			
Basic dynamic load rating C (N)	4700				
Basic static load rating C0 (N)	10300				
Accuracy grade /	C7 / Y	C10 / Y			
Axial clearance symbol	0771				
Axial clearance (mm)	0.030 or less	0.100 or less			
Preload torque (N·cm)					
Recirculation system	End cap method				
Wiper	None				
Lubricant	Alvania Grease S2				
Phosphate coating	Nut alone	Screw shaft, nut			





Model No. (Unfinished shaft ends)	L1	Lt	Maximum stroke (L1 - nut length)
GW2040QS-HEZR-0600A	520	600	475
GW2040QS-HEZR-1200A	1120	1200	1075
GW2040QS-HEZR-2000A	1920	2000	1875
GY2040QS-HEZR-0600A	520	600	475
GY2040QS-HEZR-1200A	1120	1200	1075
GY2040QS-HEZR-2000A	1920	2000	1875

KURODA

V////I JENATEC

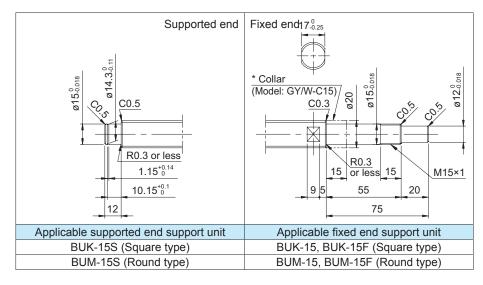
At the time of delivery, grease is inserted inside of the nut, with rust-preventive oil also applied.
Before and during use, apply lubricant where appropriate.

Shaft end finish type

Standard rolled ball screws are available with KURODA's recommended shaft end finish types for each size.

Other than KURODA's recommended shaft end finish types described below, additional machining including keyways, tapped holes, and D-cut processing are also available if requested. Please contact KURODA with your orders. Model examples for finished shaft ends are described below.

 $\textbf{Model example:} \ \, \textbf{Unfinished shaft ends (See left figure)} \ \to \ \, \textbf{Finished shaft ends}$



Optional specifications

• Anticorrosive black coating (coating thickness: 1 to 2 µm) is available.

Lead accuracy	Accuracy of each part		Mass
Cumulative lead error	X	Z	(kg)
0.05/300	0.025	0.070	1.90
		0.120	3.37
		0.270	5.34
0.21/300		0.140	1.90
		0.240	3.37
		0.640	5.34