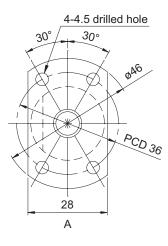
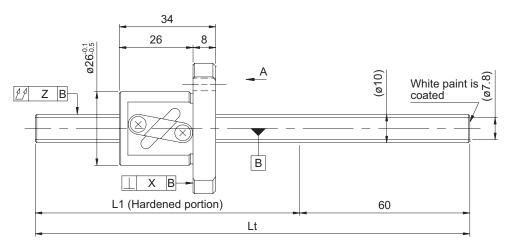
## • Ball screw specifications

Shaft diameter (mm) - Lead (mm)	10 - 4				
Number of circuits /	2.5 turns 1 circuit /				
Thread direction	Right-hand				
Ball diameter (mm)	2.3812				
Root diameter (mm)	7.8				
Series	GW	GY			
Basic dynamic load rating C (N)	2300				
Basic static load rating C0 (N)	4800				
Accuracy grade /	C7 / Y	C10 / Y			
Axial clearance symbol					
Axial clearance (mm)	0.030 or less	0.050 or less			
Preload torque (N·cm)					
Recirculation system	Tube method				
Wiper	None				
Lubricant	Alvania Grease S2				
Phosphate coating	Nut alone	Screw shaft, nut			
		•			





Model No. (Unfinished shaft ends)	L1	Lt	Maximum stroke (L1 - nut length)
GW1004DS-HANR-0400A	340	400	306
GW1004DS-HANR-0600A	540	600	506
GY1004DS-HANR-0400A	340	400	306
GY1004DS-HANR-0600A	540	600	506

At the time of delivery, grease is inserted inside of the nut, with rust-preventive oil also applied.
 Before and during use, apply lubricant where appropriate.

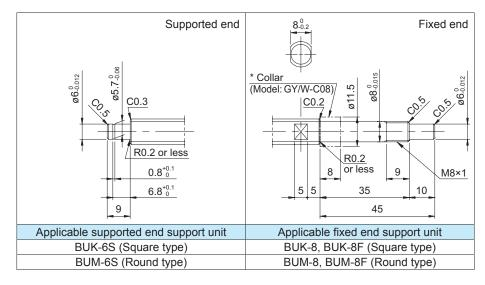
## Shaft end finish type

Standard rolled ball screws are available with KURODA's recommended shaft end finish types for each size.

Other than KURODA's recommended shaft end finish types described below, additional machining including keyways, tapped holes, and D-cut processing are also available if requested. Please contact KURODA with your orders. Model examples for finished shaft ends are described below.

Model example: Unfinished shaft ends (See left figure) — Finished shaft ends.

**Model example:** Unfinished shaft ends (See left figure) → Finished shaft ends



## Optional specifications

• Anticorrosive black coating (coating thickness: 1 to 2 µm) is available.

Lead accuracy	Accuracy of each part		Mass
Cumulative lead error	X	Z	(kg)
0.05/300	0.020	0.080	0.42
		0.120	0.54
0.21/300		0.150	0.42
		0.240	0.54