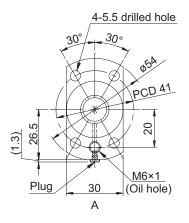
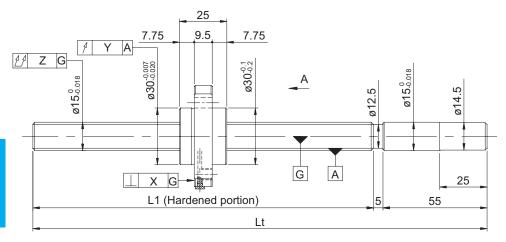
## Ball screw specifications

Shaft diameter (mm) - Lead (mm)	15 - 5			
Number of circuits /	2.7 turns 1 circuit /			
Thread direction	Right-hand			
Ball diameter (mm)	3.175			
Root diameter (mm)	12.5			
Series	FG		FE	
Basic dynamic load rating C (N)	7400			
Basic static load rating C0 (N)	12900			
Accuracy grade /	C5 / S	C5 / F	C7 / M	
Axial clearance symbol			C7 / IVI	
Axial clearance (mm)	0	0.005 or less	0.030 or less	
Preload torque (N·cm)	1.0 to 11.0	Up to 2.0		
Spacer ball	None			
Recirculation system	End deflector method			
Wiper	None			
Lubricant	Alvania Grease S2			





Model No.	Screw shaft length		Maximum stroke	Lead accuracy		
(Unfinished shaft ends)	L1	Lt	(L1 - nut length)	±Ε。	e <sub>c</sub>	<b>e</b> <sub>300</sub>
FG1505PS-HPNR-0600A	540	600	515	0.030	0.023	0.010
FG1505PS-HPNR-1100A	1040	1100	1015	0.046	0.030 0.018	
FE1505PS-HPNR-0600A	540	600	515	0.05/200		
FE1505PS-HPNR-1100A	1040	1100	1015	0.05/300		

- · Product with axial clearance of 0.005 or less (F) shown may be partially preloaded.
- · Preload torque is a value before applying grease.

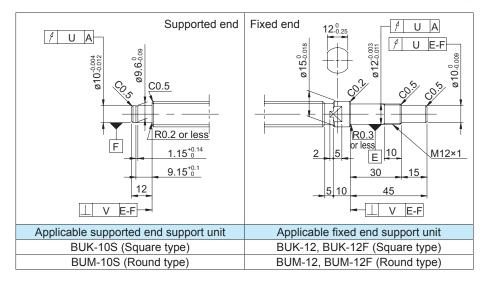
## Shaft end finish type

Standard precision ball screws are available with KURODA's recommended shaft end finish types for each size.

Other than KURODA's recommended shaft end finish types described below, additional machining including keyways, tapped holes, and D-cut processing are also available if requested. Please contact KURODA with your orders. Model examples for finished shaft ends are described below.

**Model example:** Unfinished shaft ends (See left figure) → Finished shaft ends FG1505PS-HPNR-1100A  $\rightarrow$  FG1505PS-HPNR-1100X1028-C5F

→Thread length →Overall screw shaft length



## Optional specifications

· Ball screw lubricating unit LUBSEAL can be equipped. The overall nut length will be 11 mm longer. Model example: FG1505PS-HPSR-1100X1028-C5F

→Wiper material S: LUBSEAL

• Anticorrosive black coating (coating thickness: 1 to 2 µm) is available.

Accuracy of each part			Preload torque (N·cm)		Mass		
Χ	Υ	Z	U	V	Without clearance	With clearance	(kg)
0.010	0.012	0.075	0.012	0.005	1.0 to 8.5	Lin to 2.0	0.83
0.010 0.012	0.150	0.012	0.005	1.0 to 11.0	Up to 2.0	1.39	
0.014	0.000	0.110					0.83
0.014 0.020	0.210					1.39	

- · At the time of delivery, grease is inserted inside of the nut, with rust-preventive oil also applied. Before and during use, apply lubricant where appropriate.
- For models with lead accuracy grade of C3 or higher and unfinished shaft ends, consult KURODA.